





Are You Moving UP?



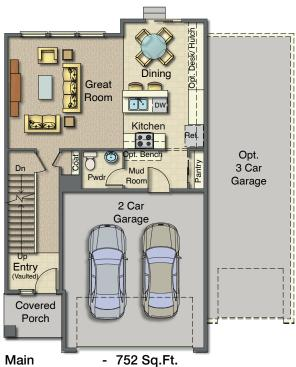
Craftsman Elevation



**Cottage Elevation** 







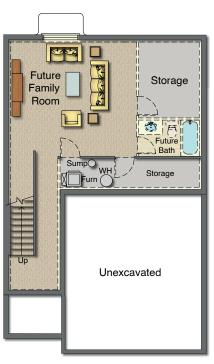


Second - 1006 Sq.Ft.



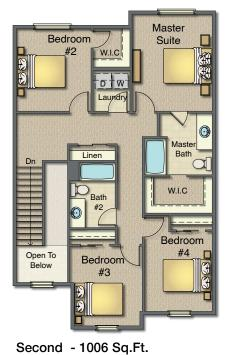
**Master Bath Options** 

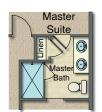
- 440 Sq.Ft. Garage 49 Sq.Ft. Covered Porch -



**Basement** 733 Sq.Ft.

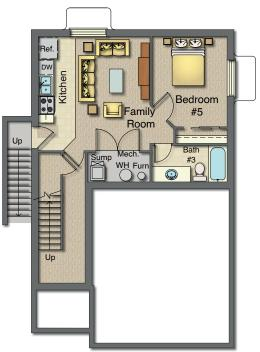






**Master Bath Options** 

- 440 Sq.Ft. Garage 49 Sq.Ft. Covered Porch -



**Basement** 733 Sq.Ft.